Presenter's Scripts

Module 4

Leadership Strategies

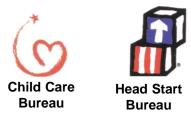
for Supporting Children's Social Emotional Development and Addressing Challenging Behavior



Barbara J. Smith, Ph.D., University of Colorado at Denver and Health Sciences Center Jaqueline L. Dempsey, Ph.D., Pittsburgh, PA Beth Rous, Ed.D., University of Kentucky Philip Printz, Ph.D., Education Development Center



The Center on the Social and Emotional Foundations for Early Learning



This material was developed by the Center on the Social and Emotional Foundations for Early Learning with federal funds from the U.S. Department of Health and Human Services, Administration for Children and Families (Cooperative Agreement N. PHS 90YD0119). The contents of this publication do not necessarily reflect the views or policies of the U.S. Department of Health and Human Services, nor does mention of trade names, commercial products, or organizations imply endorsement by the U.S. Government. You may reproduce this material for training and information purposes.

Learner Objectives

- Participants will describe an evidence based framework for addressing social emotional development and challenging behavior.
- Participants will identify strategies to address common barriers to evidence based practices.
- Participants will identify effective leadership strategies including collaborative planning, program-wide planning, and professional development.
- Participants will apply collaborative action planning strategies for improving children's social emotional and behavioral outcomes.

Suggested Agenda

I.	Introduction to Topic	45 min.
II.	Evidence based Practice & Resources	30 min.
III.	The Pyramid Approach	15 min.
IV.	Inventory of Practices and Activity	60 min.
V.	What Is Challenging Behavior?	30 min.
VI.	Role of Program Administrators	30 min.
VII.	Evidence based Leadership Strategies • Collaborative Action Planning • Enhancing Knowledge and Skills	90 min.
VIII.	Three Levels of Change: Child, Program, System	60 min.
IX.	Summary/Optional Take-Home Activity	30 min.


Materials Needed

- □ Agenda
- PowerPoint
- 4 signs for 4 walls of room: "Knowledge & Skills of Professionals & Parents;"
 "Beliefs & Attitutdes;" "Collaboration & Coordination;" "Other"
- Copies of the Reflection on Concerns and Vision questionnaire from the workbook (Handout 4.2) (for all participants)

Handouts

- □ 4.1 Participants' PowerPoint Slides
- □ 4.2 Participants' Workbook
- □ 4.3 Linking Social Development and Behavior to School Readiness
- □ 4.4 Facts about Young Children with Challenging Behaviors
- 4.5 Program Practices for Promoting the Social Development of Young Children and Addressing Challenging Behavior
- □ 4.6 Supporting Infants and Toddlers with Challenging Behavior
- 4.7 Young Children article, The Teaching Pyramid: A Model for Suporting Social Competence and Preventing Challenging Behaviors in Young Children
- □ 4.8 Inventory of Practices for Promoting Children's Social Emotional Competence
- □ 4.9 DEC Concept Paper on the Identification of and Intervention with Challenging Behavior
- □ 4.10 Administrator's Essentials
- □ 4.11 Resources for Leadership Strategies
- □ 4.12 Collaborative Planning Model for Program Improvement and Systems Change
- □ 4.13 Strategies for Transfer of Quality Practices
- □ 4.SE Session Evaluation Form

I. Introduction to Topic (45 minutes)







4



I. Introduction to Topic (45 minutes)

Slide 1. As the participants enter the room, give them a copy of the Reflection on Concerns and Vision Questionnaire, which is in the "Participants' Workbook" (Handout 4.2), and ask them to complete the reflective questionnaire before the session begins.

Slide 2. As you begin the session, welcome everyone to the session (title), introduce the speakers, and say that the participants will be introducing themselves in a few minutes in conjunction with an activity.

Thank everyone for completing the questionnaire and tell them they can keep the questionnaire. Explain that this exercise was designed to help them quiet their busy minds and to take advantage of the luxury they have today to focus on one topic—supporting children's social emotional development and preventing challenging behaviors—rather than on the myriad of other issues program leaders must deal with daily.

Point out to participants that they can use the Participants' PowerPoint slides (Handout 4.1) to take notes.

Slide 3. Read the purposes of the workshop.

Go through all the workshop materials to familiarize the participants with them. Pay particular attention to those they will be using during the workshop: Participants' Workbook, *Young Children* article, "Inventory of Practices for Promoting Children's Social Emotional Competence," and the "Collaborative Planning Model."

Slide 4. Review the Learner Objectives.

- Describe an evidence based framework for addressing social emotional development and challenging behavior.
- Identify strategies to address common barriers to evidence based practices.
- Identify effective leadership strategies including collaborative planning, program-wide planning, and professional development.

Module 4





7

8





dolescents between ages 9 to 17 have seriou iagnosable emotional or behavioral healti lisorders resulting in substantial to extrem npairment. (Friedman, 2002)



11





lt begins early... • Apply collaborative action planning strategies for improving children's social emotional and behavioral outcomes.

Slide 5. Go over the agenda and ask if there are any concerns or suggestions. Suggest that questions be asked throughout the session so that they can be addressed at the time they come up.

Slide 6. Activity: Have signs in four places in the room: "Knowledge and Skills of Professionals and Parents;" "Collaboration and Coordination;" "Beliefs and Attitudes;" "Other." Ask the participants to stand by the sign that represents what they think is the biggest barrier to effectively addressing social development and challenging behavior in young children. Once there, ask them to discuss the issue with the others there.



Small Group Activity

Once they have spent 5 minutes talking, ask them to introduce themselves, their "role" (teacher, administrator, parent, etc.), and their agency to the larger group. Ask for one person at the sign to summarize their discussion. Then ask everyone to go back to their seat.

Slides 7-16. Sobering Facts. A review of the literature conducted by staff from the Center for Evidence-Based Practices: Young Children with Challenging Behaviors (CEBP) reveals some startling research. This research illustrates the critical importance of leaders ensuring that there is a primary focus on promoting healthy social emotional development in young children. Note that these slides are exerpted from a larger Powerpoint presentation by Timm and Fox, available at the CEBP Web site: www.challengingbehavior.org.



II. Evidence based Practice & Resources (30 minutes)



II. Evidence based Practice & Resources (30 minutes)

Slides 17-19. Evidence Based Practice: Definition—

There are numerous approaches to children's mental health or social emotional and behavioral development. However, to be a good consumer and to help ensure that children receive the best services and that resources are being used wisely, program leaders need to be able to select those that have evidence that they work.

Show the definition of evidence based practice, invite discussion around the concept of "evidence based" practices and the importance of promoting these effective practices in our programs to ensure that children are getting proven interventions and methods.

Slide 20. Review the different levels or types of evidence.

- Peer-reviewed published research findings (high evidence)
- Published synthesis of research
- Multi-authored position papers
- Government reports
- Consensus/values
- Opinion, etc. (low evidence)

Ask how program leaders use this framework of levels of evidence in 4.3 supporting staff in their work supporting young children's learning and development?

Slides 21-22. Share Handouts 4.3, 4.4, 4.5,

and 4.6. These handouts highlight the impact of using interventions that are proven to be effective and the positive outcomes that can result from high-quality interventions.

Slide 23. Show the Web sites of the two national centers that provide information on evidence based practices related to young children's social emotional development and challenging behavior (CSEFEL and CEBP). CEBP (Center for Evidence-Based Practice:

Young Children with Challenging Behavior) has synthesized the research on evidence based practices in services, systems, and service utilization, and they are on the Web site: www.challengingbehavior.org.

4.6

2 Mileron Beact Puerton 7 Young Children Unith Disalection Beach

4.4

Charles Based

IDEA:

4.5




Slide 24. Discuss the challenges that focus groups described in providing effective services to young children. These are described in the "Participants' Workbook" (Handout 4.2).

Focus groups of administrators, teachers, family members, and training and technical assistance (T/TA) providers were held to find out what the challenges are to providing evidence based services to young children and what some strategies might be to overcome these challenges. Discuss the summaries of the focus group findings and the general categories of challenges on **Slide 24**.

- a. Lack of knowledge of evidence based practices; where to get this information; and how to ensure that trainers, consultants, and supervisors are providing information and guidance that is based on evidence that the practice works
- b. Beliefs/attitutes about children, behavior, their families, and attitudes about philosophies and certain practices.
- c. Lack of collaboration within programs, with families, and within the community, including the need for all stakeholders to be involved in decision making about practices, procedures, and individual child planning (e.g., families, teachers, administrators); as well as the need to collaborate at the community-wide level to address evidence based practices, fill in gaps in services, reduce duplication, and share limited resources such as shared training events, etc.
- d. Lack of adequate fiscal resources and procedures, such as not enough money for on-site technical assistance (TA) or providing substitute teachers while staff go to training; fiscal procedures such as insurance or medicaid reimbursement procedures that do not allow for adequate service or family support approaches.

We will offer leadership strategies for addressing the first three...we all need more money and it's beyond the scope of this workshop, so we won't be directly addressing the fourth!





III. The Pyramid Approach (15 minutes)

Slides 25–26. Explain that the "Teaching Pyramid" is the framework guiding the work of the center: promotion of social emotional development in all children, prevention of challenging behavior, and intervention with persistent and serious challenging behavior.



Ask them to look over the Young Children article for 5 minutes (Handout 4.7). Ask a few participants to share a few key highlights that they saw in the article (chart responses).

Talk about the pyramid as it relates to promoting social emotional competence.

Handout 4.7

Promoting positive relationships (promotion) can be a form of prevention along with classroom preventive strategies. Social emotional teaching strategies (both prevention and intervention) are required for children to understand the behaviors necessary for healthy interactions. Individualized intensive interventions will only be needed by a smaller number of children if the base of the pyramid is present. Remember that adult behaviors impact the behaviors of the children. If adults use proven approaches, the behaviors of the children will be more positive (there will be fewer children at the top of the pyramid). If the adult behaviors are not effective, the behaviors of the children will become more challenging, requiring more intensive interventions.

Refer to the importance for early childhood programs to have a continuum of approaches from promoting social emotional well-being and building positive relationships in all the children to intensive interventions for a few.

Ask for discussion about how people either are or could embed this framework into their program. (Note: CSEFEL Modules 1, 2, 3a, and 3b address all of these levels.)

Module 4

IV. Inventory of Practices and Activity (60 minutes)







There is a PowerPoint presentation and a video that give an overview of the "Teaching Pyramid" on the CSEFEL Web site. See www.csefel.uiuc.edu.

Leadership Strategies

IV. Inventory of Practices and Activity (60 minutes)

Slide 27. Refer to the Inventory of Practices for Promoting Children's Social Emotional Competence in their materials

(Handout 4.8). The Inventory of Practices is a set of evidence based practices and was designed to be used by either individuals or by teams to help them reflect on their practice.



Discuss how the Inventory is associated with the Teaching Pyramid. Go over the notion of thinking about the practices in

Handout 4.8

the program from universal (for all children and families) to intensive interventions (for only a few).

Slide 28. Discuss the Action Plan section of the Inventory and talk about how the second column asks for strategies, including those that would support others in their use of the practices. The last column (Supports and resources needed to accomplish these activities) would include leadership supports like staff development, help with getting information on evidence based practices, etc. Ask for discussion about further ways leadership can support the acquisition and use by program staff of these practices. (Note: many program leaders have found it more effective to break up the Inventory to look at smaller pieces at a time.)

Slide 29. Activity. Using the ACTION PLAN section of the Inventory, assign a group of practices to each table (no more than four or five in one category—but be sure all categories are addressed). Ask them to note the leadership strategies in the second column and the leadership supports in the last column that could support the acquisition and use of the practices by program staff and parents.

Module 4	Leadership Strategies
	Tell them that, at the end of the activity, team spokespeople will be asked to: (1) describe the practices they were assigned, (2) the level of the Teaching Pyramid the practices relate to, and (3) share their ideas about leadership strategies and support related to the use of the practices by staff and parents. They can use the flip charts for their reports.
V. What Is Challenging Behavior?	V. What Is Challenging Behavior? (30 minutes)
 30 What is Meant by Challenging Behaviors? They are defined by adult within the context of his/her culture. Sometimes the behaviors decrease with age and 	Slide 30. A key point in defining challenging behavior is that different adults find different behaviors "challenging" depending on their own experiences, culture, and expectations. Thus it is important for adults to explore their own feelings about behavior.
use of appropriate guidance strategies. Sometimes they are developmentally expected behaviors. Occurrent/generic strategies are developmentally expected Detrategies are appropriate and the strategies are approprise and the strategies are appropriate and the strategies are approp	Note that all children exhibit challenging behavior at some time. Children who need the "Intensive Individualized Interventions" are children who have severe and persistent challenging behavior.
And the second s	Slide 31. Children needing intensive individualized intervention are those who exhibit a "repeated pattern or perception of behavior that interferes with or is at risk of interfering with optimal learning or engagement in prosocial interactions with peers and adults that is persistent."
	In this way, challenging behavior is defined on the basis of its effects.
	Point out that a key component in a working definition should be that the child is not blamed, and the focus should be on the

Handout 4.9.

Discuss the descriptors of serious

effect of the behavior on learning and social development. Discuss the definition and the DEC Concept Paper, which is included in

Handout 4.9

challenging behaviors. Stress the fact that children who are withdrawn or isolated are also included and are often overlooked by the systems that should serve them. Leaders should make every effort to identify and serve this group.



Examples of Challenging Behaviors • Physical and Verbal Aggression • Noncompliance/Defiance • Self-Injury • Disruptive vocal/motor responses (screaming, stereotypic behavior) • Destruction of property • Withdrawal





Challenging Behaviors

- Behaviors may: – Result in self-injury or injury to others – Cause damage to the physical environment – Interfere with the acquisition of new skills – And/or socially isolate the child
- Serious behaviors seldom resolve themselves without systematic intervention – Usually children progress through a predictable course of ever-escalating challenging behaviors

Slide 32. Several examples of challenging behavior include the following:

- Physical and Verbal Aggression
- Noncompliance/Defiance
- Self-Injury
- Disruptive vocal/motor responses (screaming, stereotypic behavior)
- Destruction of property
- Withdrawal

Again, we are talking about children who have severe and persistent behavior, not simply a child who occasionally has one of these behaviors.

Slide 33. For infants and toddlers, these behaviors may include:

- Attachment difficulties
- Sleeping/eating difficulties
- Excessive crying
- Difficulty in soothing

Importantly, the evidence based strategies that are used with older toddlers and preschoolers are not the same as those used with infants and young toddlers. It is important that you consider the developmental levels of the children prior to selecting intervention approaches.

Slide 34. Young children need help when they have persistent and severe behaviors that

- Result in self-injury or injury to others
- · Cause damage to the physical environment
- Interfere with the acquisition of new skills
- · And/or socially isolate the child

We know that these serious behaviors seldom resolve themselves without systematic intervention.

Additionally, if support is not provided to children with challenging behaviors, there is a great likelihood that they will progress through a predictable course of everescalating challenging behaviors.







Slide 35. While the estimate of prevalence of children who require focused interventions varies across studies, if effective prevention and promotion strategies are in place, we would generally expect that between 1 - 10% of children in a typical early childhood classroom may have significant and persistent challenging behaviors. For environments that have children with greater risk factors, this number may be higher. In general, though, there should not be more than one or two children in a typical classroom who would require this type of intervention. In many instances when there are higher percentages of children exhibiting challenging behaviors, it is the result of a lack of quality in the environment or lack of systematic teaching of social emotional skills.

Slide 36. The Promise:

We do have evidence based practices. We know:

- Earlier is better
- Support for parents matters
- · High-quality environments are key
- A comprehensive approach is necessary
- · Behavior consultation makes a difference
- Parents and teachers can implement the practices in natural settings

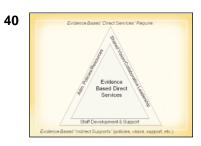
Slide 37. The Challenge:

- How do we ensure that effective practices are accessible to all children and families?
- How do we build systems within programs and communities such that teachers and families have the support they need to implement the practices?

The remainder of this training is focused on helping us, as leaders in early childhood, address the challenges.

VI. Role of Program Administrators (30 minutes)

38	
50	Link between Program Administration and Child & Family Outcomes
	"an adequate infrastructure increases the likelihood that recommended practices will be used to deliver services and supports to young children and their families"
	"When quality [evidence based] practices are used consistently it is more likely that children and their families will experience positive outcomes."
39	Link between Program Administration and Child & Family Outcomes (Cont.)
	"The interdependent relationships between structure, services, supports, and outcomes are consistent with ecological theories of developmentthese theories suggest that the child's development is influenced not only by
	the family, neighborhood, subculture, and community, but by the systems of services and supports that serve them as well."
	community, but by the systems of services and



VI. Role of Program Administrators (30 minutes)

Slides 38-39. Read the following quotes about the link between administrative infrastructure, high-quality (evidence based) practices, and child and family outcomes:

"...an adequate infrastructure increases the likelihood that recommended practices will be used to deliver services and supports to young children and their families..."

"...When quality [evidence based] practices are used consistently it is more likely that children and their families will experience positive outcomes."

"...The interdependent relationships between structure, services, supports, and outcomes are consistent with ecological theories of development...these theories suggest that the child's development is influenced not only by the family, neighborhood, subculture, and community, but by the systems of services and supports that serve them as well."

Ask the group why and how they think child and family outcomes are affected by the program's administrative policies and procedures.


Slide 40. For teachers to provide evidence based direct services to children, administrators must provide the infrastructure or "indirect supports" like training and good working conditions. Other "indirect supports" like administrative policies and training are essential to implementing "direct-services" (teaching, therapies, etc.).

Ask for other examples of an "indirect support" and "direct service." Continue the discussion about these important links. If the participants don't mention these, make sure you cover the following points. The ability of direct service personnel to provide high-quality, evidence based practices is driven by:

- the vision of the leadership;
- the training, technical assistance, coaching, and supervision provided for staff;
- how the programs resources are used;
- their job descriptions (e.g., the job descriptions include time for planning and collaboration, etc.).







VII. Evidence based Leadership Strategies (90 minutes)



Slide 41. Additionally, leaders must be well trained in early childhood and in supervision or administration. The Division for Early Childhood (DEC) included this requirement in the DEC Recommended Practices in Early Intervention/Early Childhood Special Education (see Handout 4.10— Administrator's Essentials), and the National Association for the Education of Young Children (NAEYC) has included key administrator competencies in their new program accreditation criteria (www.NAEYC.org). Both of these sets of recommendations are evidence based.

Slide 42. Kouzes and Posner suggest five key practices of Exemplary Leadership:

- Model the way
- Inspire a shared vision
- · Challenge the process
- Enable others to act
- · Encourage the heart

DEC Recommended Practices in Early Intervention/Early Childhood Special Ea	in a la constante
Administrator's Essentials:	
Creating Policies and Procedures That Supper: Recommended Practices in Early Intervention/Early Childhood Special Education (EI/ECSE)	
Rature J. Smith . December 2000	
There is a link however, program quality and child announce. Therefore, program the fore practices will positively impact the announce of shidness and families they serve	e employ
indicating commends particles in orders to spage defines with abalities define seques abainstrate picking methods, and a mean-order will appear for it is means, particing heids bland operation, and anyone of thild formed is provided with the trace or summity even galaxy distributions of the train- menty papers. Resonanceded particles also scapics conting-the based of height appears in the transmit of the train of the state of the design state of the design states of the state of the train- strate papers. Resonanced particles also scapics conting-the based of the provided of the design states of the design state of the train- tion particles and appears of the state of the design state of the design of the design state of the design of the design state of the design of the design state of the design of the design state of the design of the design state of the design and design of the des	mitype- arises in more se- lyer son- of alth- e. of pub- of system.
Bu checkin constants of source commended provides from the unwer much checking and the provides of the source source of the source least of the so	Allon, A Idon ar Innovidi Natypik Allon, A

Handout 4.10

Ask the participants what each of these means to them.

Slide 43. Research on leadership describes the following roles of effective program leadership:

- Provide leadership and vision
- Ensure compliance with requirements
- Ensure child well-being and progress
- Resource deployment/budgeting
- · Provide support staff knowledge and skills
- · Collaborative leadership and planning

Ask if there are other key roles participants would add for program leadership.

VII. Evidence based Leadership Strategies (90 minutes)


Slide 44. There is a clear link between the program leader's role and high-quality programs that utilize evidence based practices to support children's social emotional development and prevent challenging behavior. Next, we are going to discuss the areas of:

- Leadership and Vision
- Collaborative Leadership and Planning
- · Supporting Knowledge and Skills

45 Leadership/Vision Leaders model developmentally and culturally appropriate expectations for children's behavior. Leaders help staff reflect on the relationship of their behavior and children's behavior. Leaders set a vision that expectations and practices are evidence based. ers view all stakeholders (program nnel, families, community) as partners 46 DEC Recommended Practices:

Creating Policies and Procedures that Support Recommended Practices in Early Childhood ended Practices in Early Childho There is a link between program quality and child outcomes. Therefore, programs that employ best practices will positively impact the outcomes of children and families they serve. 1. Ensure that leaders and staff have knowledge, training

and credentials. 2. Ensure that families are partners. 3. Promote the use of standards (foundations). 4. Promote interagency and interdisciplinary collabo 5. Plan for program evaluation and systems change





47

Slide 45. Discuss providing leadership and vision. Ask participants how effective leaders that they have known provide leadership and vision related to supporting children's social emotional development and challenging behavior. (chart responses)



Slide 46. Review the "Administrator's Essentials" checklist (Handout 4.10). This checklist is drawn from the DEC Recommended Practices (Sandall et al., 2005), which is a set of recommended practices drawn from a synthesis of the research literature as well as focus groups of parents, teachers, administrators, and researchers. Although the checklist focuses on early intervention and early childhood special education, it encompasses the role of the administrator in any early childhood program that is striving to be evidence based and provide high-quality services. This checklist is free from the DEC Web site (www.decsped.org), which is on the List of Resources.

Slide 47. ACTIVITY: assign a set of practices from the "Administrator's Checklist" and a different color marker to each table. Ask participants to write on the flip chart with that color marker (1) what the set of practices means and (2) ideas for how to use the practices in their programs to promote social emotional development and prevent and/or address challenging behavior (10 minutes).

Then do a "round robin"— have each group move to the next flip chart and using the color marker they started with, add to the original notes on the flip chart. Do this for 5 minutes. Repeat this until all groups have worked on all flip charts for 5 minutes each. When each group has returned to its original flip chart, ask for one person to report to the group what is now on the chart (total time for this activity is approximately 45 minutes).

The remainder of the workshop will focus on evidence based leadership practices for addressing challenges, particularly those related to collaborative leadership and knowledge and skills.



Slides 48-50. The "Collaborative Planning Model" is based on over 15 years of work with programs and communities and on the literature on effective program improvement. There is a wealth of literature from business, school reform, and children's services about the effectiveness of collaborative planning. Collaborative planning and decision making mean involving people who will be affected by a change in a policy, procedure, or practice in the planning of that change. Involving these "stakeholders" results in their

valuable input and ideas and therefore a better plan, and it results in their feeling ownership of the plan and change. Thus, there is a better plan, implementation, and results, and there is less resistance. The Collaborative Planning Model has been used with local programs and community teams in several states and communities to develop better services for young children and families (see Hayden, Frederick, and Smith, 2003, on the List of Resources, Handout 4.11).

Handout 4.11




Handout 4.12

Steps to the Collaborative Planning Model:

Review with the group the steps of the "Collaborative Planning Model" (Handout 4.12), explaining each step that is in the handout on the model. It is important to go

over each step.

- 1. Make the commitment and provide leadership for collaborative decision making.
- 2. Share decision making with a team of stakeholders (staff, families, other agencies, consultants, etc.) to build commitment.
- Build a vision with the stakeholder team related to supporting children's social emotional development and addressing challenging behavior through evidence based practices.
- 4. Identify challenges to the vision with the team (beliefs, policies, systems, knowledge/skills).
- 5. Engage in action planning with the team to address the challenges.
- 6. Cultivate leadership and risk taking.



ĴΖ

Action Planning: Identify Challenges (Cont.)

List the challenges that emerge from
brainstorming.

Transfer to Action Plan Form.

· If a challenge is believed to be a written

policy or procedure...GET A COPY!
 Don't believe it 'til you see it!



- Leadership Strategies
- 7. Continue to build and expand the commitment through incentives, recognition, T/TA, fiscal, and other resources.
- 8. Continuously evaluate the process and the outcomes of the collaboration and action planning.

Put up **Slides 51-52.** Talk about the action planning steps and the materials in the "Participants' Workbook" related to action planning. **(Handout 4.2).**

- Follow steps of the Collaborative Planning Model (commitment, team, vision, etc.).
- Develop team definitions and philosophy (Evidence based, Promotion, Prevention, Intervention, etc.).
- Brainstorm the statement: "We'd like to use evidence based practices to promote social emotional development and address challenging behavior, but...
- List the challenges that emerge from brainstorming.
- Transfer to Action Planning Form.
- If a challenge is believed to be a written policy or procedure...GET A COPY! Don't believe it 'til you see it!

It has been our experience that in nearly all cases where a policy was thought to be a challenge, once the planning group obtained a written copy of the policy itself, it was more flexible than they had thought and, therefore, was not the challenge. Rather, the perception of the policy was the challenge. Therefore, do not rely on someone else's interpretation of a policy; they may have never read it!

Review each step. Talk about the importance of the stakeholder team brainstorming the suggested statement then transferring the selected barrier or challenge to the Action Planning Form.

Slide 53. The stakeholder team would then brainstorm the question "We could remedy this challenge by..." and write the strategy on the Action Planning form.

Identifying strategies will include establishing criteria for trying possible strategies (like timeliness, cost, etc.).









Slide 54. Go over the components of the Action Planning Form. There are forms and instructions in the "Participants' Workbook" (Handout 4.2).

The Action Planning form is designed to serve as a meeting agenda as well—that way every meeting of the team is focused on the action plan and progress on it.

Slide 55. Discuss the definition of professional development: Experiences designed to develop new knowledge, skills, and behaviors that are expected to be applied immediately on the job.

And discuss the purpose of professional development: change in behavior in the work environment.

Slide 56. Many current methods of staff development rely heavily on staff attending one-day training sessions. Discuss how the participants think these training sessions alone impact job performance.

Talk about the other methods mentioned (coaching,

mentoring, supervision, etc.). Discuss the potential impact on job performance of these methods (Handout 4.13).

Slide 57. What is transfer of learning?

For behavior to change in the work environment, transfer of learning has to take place. Ask participants how they would describe transfer of learning.



Handout 4.13

Restate the goal—For the knowledge/competencies learned during the professional development experience to transfer back to the work environment so that a change of behavior can take place and lead to good-quality practices for children and families.

The key point of the definition is that learning is applied over time. Learning is not just tried out but is applied.







Slide 58. Discuss this statistic:

"While American industries annually spend up to \$100 billion on training and development, not more than 10% of these expenditures actually result in transfer to the job." (Transfer of Training: A Review and Directions for Future Research in *Personnel Psychology*, 1988, *31*, pg. 63)

Ask the participants if they think that about 10% of the current staff development activities they offer to their staff results in behavior change in practice. Is this number high or low? Talk about the "return for the dollar" being actualized in their budgets for training.

Slide 59. Discuss Transfer Strategies. Point out that there's a lot involved in transfer. There are five basic ways to promote this, and we're going to talk about each one. You can facilitate the transfer of learning if you:

- 1. Match professional development activities to the needs of your staff.
- 2. Communicate the importance and relevance of the activity to their jobs AND what you expect from staff after they complete the activity.
- 3. Help staff prepare for the professional development activity.
- 4. Support application of what they've learned.
- 5. Give recognition to employees who do apply what they learned.

Slide 60. In order to match professional development to the needs of staff, you need to do two things.

The first is identifying the needs of your staff, and the second is insuring that staff choose relevant professional development activities that will address the identified needs.

Let's talk about identifying needs first.

- We've already talked about the importance of conducting a staff needs assessment to identify opportunities for growth, such as the Inventory.
- It's also important that you help trainers/instructors design their training to meet the needs of staff.

61

Match Professional **Development to Need**

- Ensure a link between practices/methods being promoted and supportive evidence.
- Determine the link between program philosophy and practice being promoted.
- Select instruction based on gaps in knowledge base and competency levels.
- Offer staff choices of relevant instruction
- Support peer-to-peer learning (i.e., send co-workers to training together).

- When you contact a trainer about training your staff, be as specific as possible, i.e., what knowledge and skills do you want staff to have when they complete the training, and how will they use it in their work environment. You can use the specific practices from the Inventory. Tell them what's going on in your program.
- You can also offer to help the trainer design "real-life work-related" scenarios, examples, etc.

Once you've worked with your staff to identify training needs, you need to insure that staff attends training that will address the identified training needs and that training is evidence based! How can you use the Inventory of Practice (Handout 4.8) in these steps?


Slide 61. When staff do attend training, you need to make sure that they attend relevant and appropriate trainings. There are several things you can do:


- Unfortunately, workshop titles don't always tell you exactly what will be covered during a specific workshop. So the first step in selecting relevant training is to find out more about specific workshops; e.g., what is the actual content, what is the evidence that the knowledge/practices will have the intended effects on children's social emotional and behavioral development?
- Then, select training that addresses the gaps you identified during the needs assessment. If it isn't offered, let training organizations know what your staff needs as well as your expectation that it be evidence based.

Address the issue of sending all staff to the same training (e.g., school-age teacher to an infant/toddler training).

Research tells us that staff become more motivated about training they choose rather than training they are told to attend.

Instead of telling staff what training they will attend, whenever possible, allow staff to select training based on the needs they've identified and the evidence base of the practices to be covered. OR offer staff choices of relevant training and allow them to select from these choices.





Leadership Strategies

Slide 62. Communicate two things to your staff about training:

the same training if it is not appropriate.

- 1. Importance and relevance of training to their job and the children they teach, and
- 2. Your expectations of staff when they return from training.


You can help staff see the importance and relevance of training by expressing your expectations during interviews, writing expectations as part of the job descriptions, including them in staff orientations, and requiring written professional development plans.

Slide 63. Help staff prepare for learning experiences. The more that staff members think about what they want to get out of a training BEFORE they attend, the more likely they are to apply what they learn.

- Set training goals (included in professional development plans): Encourage staff to think about what he/she expects to learn and how this will be applied.
- Complete pre-training activities: Trainers are being encouraged to send trainees pre-training activities. Do you ever see something like that before a training? something designed to get trainees to think about the training content before they arrive (e.g., something to read—director could have file on subject to share with trainees, etc.). Information that describes the evidence that the practice works?
- Explore content before the training: If the trainer doesn't send a pre-training assignment, develop one yourself. Find a short article on the topic, ask staff to research topic on the Internet, etc.
- Identify current situation related to training that needs a solution: Help staff identify a current problem/challenge related to social emotional development and challenging behavior that the training is likely to provide a solution for.
- Identify a follow-up activity: Identify an activity the employee can undertake as a result of what he/she learns during training.



66



65	Support Application of New Knowledge/Skills (Cont.)
	 Provide resources and supervision needed for application.
	Schedule briefings for co-workers.
	 Provide coach/mentor and/or establish peer/coaching program.

The Coach	ing Process
Plann Confer	
Debriefing Conference	Observation Teaching Performanc

The most effective way to do any or all of these things is to conduct a pre-training meeting with staff. Staff members clearly need to understand you expect them to transfer what they've learned to the work environment. You can develop a pre-training plan as part of a professional development plan.

Slide 64. Support application of new knowledge. Conduct post-training meetings:

- Help staff develop an individual action plan or posttraining plan, and monitor progress—collect data on implementation and effect on child progress.
- Modify the work environment to support application.
- Provide opportunities to practice new skills.

Slide 65. Give examples of points on the slide:

- Provide resources needed for application: release time, funding, use of computer, samples.
- Schedule trainee briefings for co-workers: staff meetings, write abstracts, team practice.
- Support the use of job aids: pre-training plans, posttraining action plan, articles to read, pre-training assessment/questionnaire.
- Coaching/mentoring—note that you will talk about this in a few minutes.

What other supports can program leadership provide?

Slide 66. Discuss the coaching process.

<u>Planning Conference</u>—During a planning conference, the coach and staff person (1) discuss a new skill the teacher would like to become better at, (2) discuss the staff person's plan for using the new skill, (3) make plans for the coach to observe the staff person using the new skill; and (4) discuss the exact kind of feedback the staff person wants from the coach.

<u>Observation/Teaching Performance</u>—Coach observes staff person using the new skill in the program, or staff person may observe the coach performing the skill.

67



<u>Reflection Time</u>—After the observation, both the coach and staff person individually take time to think about what was expected to happen and compare this to what actually happened—what they need to do differently and possible ways to deal with the discrepancy.

Leadership Strategies

<u>Debriefing Conference</u>—During a debriefing conference, review what the coach observed (objectively) and the teacher's thoughts about trying the new skill and any other issues surrounding the activity. Plan for any change to minimize discrepancies between planned behavior and actual behavior. Staff person makes decisions of what to do next and what he/she wants the coach to do. Staff person is an equal partner in deciding what he/she wants to develop and how he/she wants to develop desired behaviors.

Slide 67. Recognize staff. Research shows that employees are more likely to apply newly learned knowledge and skills if their director

- 1. establishes the expectation that employees are to use knowledge and skills learned in training and
- 2. acknowledges the employees' use of the new knowledge/skill in a positive way.

Start by catching employees applying the knowledge/skills learned during training and letting him/her know that you have noticed and appreciate the desired behavior.

Then, to the extent possible, tie application of training to tangible benefits.

Brainstorm what some of these benefits might be and record them on a **flip chart.**

Administrators could tie these kinds of recognitions to the end of a review period (e.g., six-month or yearly review). Application of new skills could result in a pay increase, etc. Does anyone do this now? Any questions?



C	ο
Ο	Ο
-	_

69

	Four Critical Levels of Evaluation
R	eaction
	 V/hat was the general reaction to the professional development activity
Le	sarning
	- What did the staff member learn as a result of the event
B	ehavior Change
	 Did the activity result in a change in behavior within the classroom or program
R	esults
	- Did the activity result in positive outcomes for:
	 the program
	 the children
	 the families
	nder, T. B. (2010). Does timular a difference? Evoluting professional-tendeponent. Educational Review, not. 59, on: 5, pp. 29, Meter, Longueto, D. (2010). Techniquet for workplace training programs in July 4, Wester and Junea W. Contabi 40, 15 for 2020. Descriptional professional professional professional Michaevelli.

How Can You Reward Employees? Informal rewards

 No-cost recognition

 - Low-cost recognitions - Activities - Public recognitions/Social rewards - Communication - Time-off Cash/cash substitutes/gift certificate 70 How Can You Reward Employees? · Informal rewards, continued Merchandise/Apparel/Food
 Recognition items/Trophies/Plaques - Fun/Celebration Awards for specific achievements and activities Outstanding employee awards Outstanding english
 Quality awards
 Employee suggestion awards 71 How Can You Reward Employees? Awards for specific achievements and Activities, continued
 Customer service awards
 Group/team awards
 Attendance and safety awards Formal awards - Field trips/special events/travel n/personal growth/visibility

Slide 68. Discuss four critical areas of evaluation. Reaction

• What was the general reaction to the professional development activity?

Learning

• What did the staff member learn as a result of the event?

Behavior Change

• Did the activity result in a change in behavior within the classroom or program?

Results

- · Did the activity result in positive outcomes for:
 - the program
 - the children
 - the families

Discuss each of the areas of evaluation (reaction, learning, behavior change, results).

Are you currently incorporating each of these into your evaluation system?

Slides 69-71. Rewarding employees for a job well done is important. There are many ways to do this, both formal and informal.

- Informal rewards
 - No-cost recognitions
 - Low-cost recognitions
 - Activities
 - Public recognitions/Social rewards
 - Communication
 - Time-off
 - Cash/cash substitutes/gift certificates
 - Merchandise/Apparel/Food
 - Recognition items/Trophies/Plaques
 - Fun/Celebrations
- · Awards for specific achievements and activities
 - Outstanding employee awards
 - Quality awards
 - Employee suggestion awards
 - Customer service awards
 - Group/team awards
 - Attendance and safety awards

Module 4

Leadership Strategies

- Formal Awards
 - Contests
 - Field trips/special events/travel
 - Education/personal growth/visibility

Talk about the various ways listed and consider how easy or difficult it might be to use them.

Slide 72. Discuss the Individual Growth Plan (in Participants' Workbook—Handout 4.2). This form or something like it can be used as a professional development plan, it can include pre-training as well as post-training plans. The important thing is to be specific about the knowledge and skills to be acquired, how they will be learned, how the use of them will be evaluated, and the resources needed for the staff person to carry out the plan.

Slide 73. ACTIVITY: Give each table a challenge (see the challenges in the Participants' Workbook Handout 4.2, p. 3/12) and ask them to complete the steps on the slide and to have someone report to the group if there is time.



Debrief: How did the form work for you? Was it useful? Did it seem easy to use? Was it practical?

GROUP DISCUSSION: Ask how all these leadership practices: Leadership, Vision, Collaborative Planning, Action Planning, and Supporting Knowledge and Skills can address attitude and belief barriers to effective practices related to children's social emotional development and challenging behavior (refer to the attitude and belief barriers in the Particpants' Workbook, Handout 4.2, p. 4/12).



73

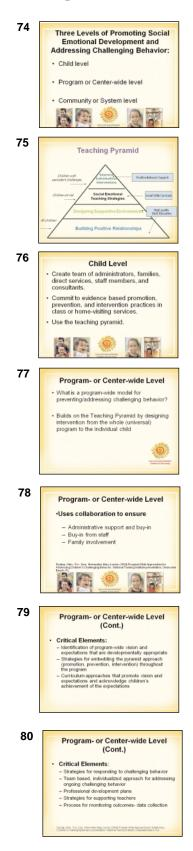
Table Activity For the challenge assigned to your table • Identify a strategy for solving the challenge (see sample in "Participant's

challenge (see sample in "Participant's Workbook").

 Name team members for collaborative planning.

 Draft an action plan (action plans are in the workbook).

VIII. Three Levels of Change (60 minutes)



VIII. Three Levels of Change (60 minutes)

Slide 74. Other ways to approach implementing the pyramid conceptual framework can be seen by exploring three levels of promoting social emotional development and addressing challenging behavior: child level, program level, and community or system level.

Slide 75. Review the Teaching Pyramid again.

Slide 76. At the child level, we can collaborate with families and direct services staff and consultants to use evidence based practices in the program and at home. We can apply the Teaching Pyramid as we have discussed.

Slides 77—80. While individual teachers can and do make changes that affect children, it is far more effective to consider adopting the Teaching Pyramid "program-wide." The next several slides describe strategies and steps that programs in several communities have used to implement the Teaching Pyramid and the promotion-to-intervention framework throughout their program.

Critical elements include:

- Identification of program-wide vision and expectations that are developmentally appropriate
- Strategies for embedding the pyramid approach (promotion, prevention, intervention) throughout the program
- Curriculum approaches that promote vision and expectations and acknowledge children's achievement of the expectations
- Strategies for responding to challenging behavior
- Team-based, individualized approach for addressing ongoing challenging behavior
- Professional development plans
- Strategies for supporting teachers
- Process for monitoring outcomes-data collection

These strategies are developed collaboratively by a stakeholder team of leaders, direct service staff, families, and others that would be key to the success of the effort. The goal is for: all staff and families to know the behavioral expectations of the children and how the program (1) promotes prosocial behavior, (2) prevents challenging behavior, and (3) addresses challenging behavior through individualized intensive interventions.

 Serves 768 children and families · Employs 174 staff in the Early Childhood 14 centers, 17 classrooms, 25 home visitors, and 19 child care partners 82 Why They Chose Program-wide Adoption Background: Even with training in behavior manage techniques, Head Start staff reported: or management · leaving work in tears · inability to deal with all children high levels of stress and burnout · looking to outside "experts" to solve problems in the classr 83 Administrative Support for

Example: SEK-CAP Head Start

· Covers over 7,000 square miles in 12 counties

· Rural program in southeast Kansas

81



Resources and supports are needed to make the approach successful. A key to success is a data system for monitoring outcomes (child behaviors, teacher and family satisfaction, etc.). Basically this process involves applying the pyramid,

Leadership Strategies

the staff development/supervision/evaluation, and collaborative planning throughout the program rather than focusing on isolated problems.

Discuss how buy-in from various staff might be garnered.

Stress that successful achievement of these elements can only occur through an ongoing process and not a one-day training. Further, various planning activities for individualized approaches, staff support, and monitoring outcomes require a serious commitment, rooted not only in training and practice but also in policy.

Slide 81. The next series of slides describe the steps used by one program in Kansas to adopt the Teaching Pyramid throughout its program.

Slide 82. The Southeast Kansas Community Action Program (SEK-CAP) Head Start program began implementing the Teaching Pyramid with some level of exposure to behavior management techniques. Even with this background, the Head Start staff reported:

- · leaving work in tears
- inability to deal with all children
- high levels of stress and burnout
- looking to outside "experts" to solve problems in the classroom

Slide 83. The administration made a commitment to a program-wide adoption of the Teaching Pyramid and the use of data-based planning. To pull the pieces together, they also realized they would need not only a commitment from all levels of leadership, but also a commitment of resources, a commitment to ongoing staff development, and a commitment to the process of shared decision making across all members of the staff and families.

Slide 84. The roles that leadership of SEK-CAP defined for themselves were as follows:

- Leader as resource & support to staff
- Leader as listener and data collector

Module 4

Resource Deployment/Budget



85

• Shared decision making: Build a team and shared vision; foster a climate of risk-taking

Leadership Strategies

- I.D. consultant re: evidence based practices
- Develop collaborative plan
- Deploy resources/\$ as dictated by plan

Slides 85-86. Several components of the plan required deploying financial resources and altering the budget. Major shifts in the budget were required to ensure:

- Resources were re-focused to support promotion and prevention, e.g., MH consultants assisted with promotion and prevention not just intervention.
- Resources were allocated for staff development and support, transfer of knowledge activities, and continuing education.
- Resources were targeted for data collection, management, consultants for ongoing analysis, and evaluation.
- Resources were used for consultants to i.d. evidence based practices, training, facilitation.
- Resources and time were allocated for acknowledging staff work.
- Resources were allocated for staff well-being, benefits.
- Resources were allocated for teaming.
- Satisfied, trained staff equals less turnover, better outcomes.

Slides 87-88. A staff development plan that included ongoing support was created. Key features of the plan were ensuring that:

- 1. the Teaching Pyramid would be embedded throughout the program;
- 2. existing staff and new hires understood the expectations;
- 3. initial training would be provided;
- 4. following initial training, each center would work as a team to identify needs;
- leadership would meet with supervisory staff person to develop an implementation plan across the program; and
- 6. program, staff, and site professional development plans would be created





3

Slide 89. Importantly, the leadership at SEK-CAP attend to transfer of knowledge by:

- Mentoring: staff and sites can mentor based on assessed strengths
- Acknowledging work
- Employing "substitutes"
- Continuing education support

Slide 90. Discuss planning and accountability. A strong commitment was made to evaluation and making databased decisions in their planning meetings.

Data were collected through:

- Classroom Observations
- · Staff Interviews and Satisfaction Surveys
- Referral Data
- Staff self-assessments and development plans

Slide 91. Through the evaluation, a data system was created to manage information on child and family outcomes. This data system was used by the SEK-CAP program for both short- and long-term planning. As needed, a consultant was hired to analyze data trends and create additional reports.

Slide 92. It was critical to collaborate and share decisions and ideas with all stakeholders. Challenges to collaboration included differing philosophies and beliefs, turf guarding, and financial and other resource constraints.

Slides 93-95. Describe the outcomes. Several significant outcomes were achieved by SEK-CAP. These outcomes included:

- Staff view themselves as having the skills to better support children in classrooms.
- Staff look to each other as sources of additional information and support.
- Staff can demonstrate the fundamental elements in their classrooms.
- A culture of support is created throughout the program.
- Staff become intentional and purposeful in interactions with children in order to build on their strengths.
- Staff turnover is reduced; staff satisfaction is increased.







- Staff ask for fewer suggestions from mental health professionals.
- The number of children receiving individual counseling from psychologists decreased.
- The number of children identified as having challenging behavior and referred for mental health services decreased.
- Program spends less time and resources on intervention level and more on prevention level of the Pyramid.

Slides 96-97. Discuss community or system-wide change. The Center for Evidence-Based Practices: Young Children with Challenging Behavior (CEBP) reviewed the research literature on community and system-wide change. The following slides contain the recommendations from the literature synthesis for systems that would support young children's social emotional development and address challenging behavior through evidence based practices. These recommendations include:

- Systems must provide a range or continuum of service from promotion to prevention to intervention.
- Systems must provide a comprehensive array of services. Services must be individualized, related to child and family needs, culture, and language.
- Systems should be family centered and include both child-focused services and family supports.
- Personnel need the resources and working conditions to provide evidence based services.

See the Synthesis at www.challengingbehavior.org

Slide 98. One recommendation from the synthesis of literature is the "systems of care." The "systems of care" concept used in mental health offers promising guidelines and refers to the weaving together of multiple existing services or programs into a cohesive, collaborative system. The Collaborative Planning Model would be a strategy for advancing that notion in the community.


Slide 99. Discuss how the pyramid approach applies to the community/system level.

Module 4

Leadership Strategies

IX. Summary/Optional Take Home Activity (30 minutes)







IX. Summary/Optional Take Home Activity (30 minutes)

Slide 100. Talk about the resources available to the participants and the Web sites:

- www.csefel.uiuc.edu Center on the Social and Emotional Foundations for Early Learning (CSEFEL)
- www.challengingbehavior.org Center for Evidence-Based Practices: Young Children with Challenging Behavior

Slide 101. TAKE-HOME ACTIVITY. Ask the group to do the activity as individuals or, if they have a partner from their program, ask them to work with a partner. Take 10 minutes.

They should take this work home to facilitate their continued work on action planning to overcome challenges to evidence based practice for children's social emotional development and challenging behavior.

There are other Take-Home Activities in the Participants' Workbook (Handout 4.2).

Slide 102. Gandhi said, "Be the change you wish to see." The best leadership is often communicated through modeling.



Handout 4.2

Thank the participants for their attention and hard work throughout the day and ask them to complete the evaluation.